

GHG-CCI+ Project



Michael Buchwitz

Institute of Environmental Physics (IUP), University of Bremen, Bremen, Germany and the GHG-CCI+ team

Maximilian Reuter, University of Bremen, Germany Oliver Schneising, University of Bremen, Germany Hartmut Boesch, University of Leicester, UK Simon Preval, University of Leicester, UK Dongxu Yang, University of Leicester, UK (*) **Ilse Aben**, SRON, The Netherlands Trismono Krisna, SRON, Utrecht, The Netherlands Enrico Dammers, SRON, Utrecht, The Netherlands (#) Bart Dils, BIRA-IASB, Brussels, Belgium

Günter Lichtenberg, DLR, Oberpfaffenhofen, Germany Frederic Chevallier, LSCE, France Julia Marshall, initially Max-Planck-Institute for


Biogeochemisty, Jena, Germany; now DLR, Germany Christian Retscher, ESA ESRIN, Frascati, Italy

(*) now back in China (CAS Beijing, Shanghai); (#) until early 2020



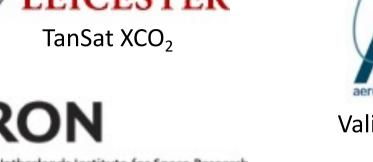














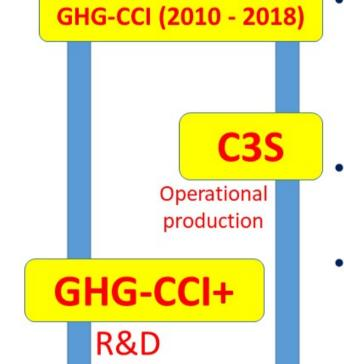


GHG-CCI+ and C3S

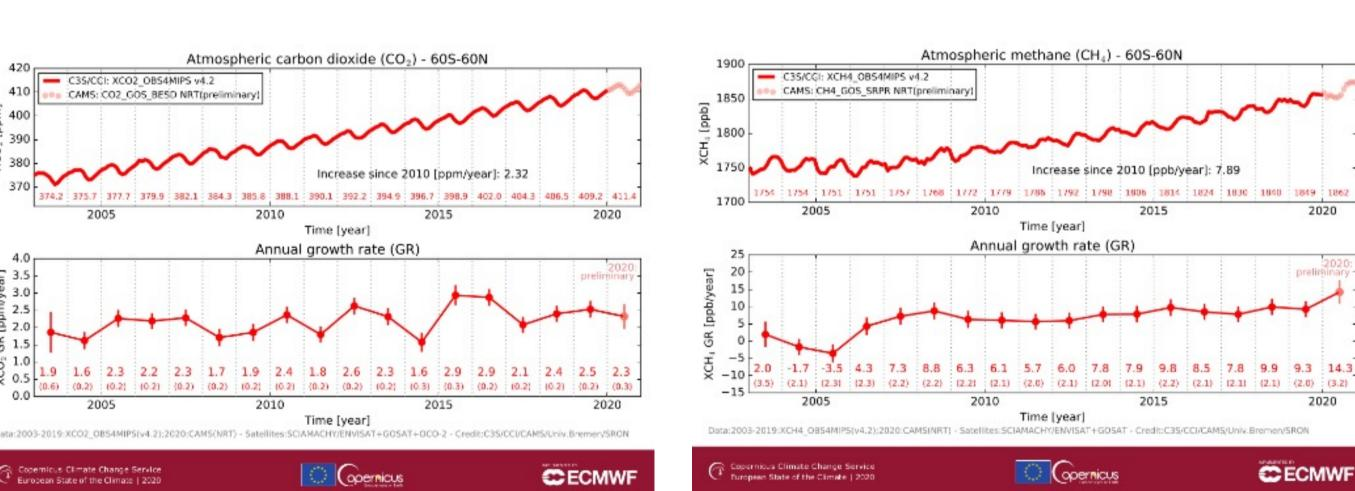
... are complementary projects:

- GHG-CCI+ focusses on retrieval algorithm R&D and C3S on operational ECV product production
- Past GHG-CCI project (2010-2018) ECV products are now generated by C3S; mature GHG-CCI+ products are used as input for C3S products

ECV Greenhouse Gases (CO₂, CH₄):



- Algorithms & corresponding satellite ECV products:
 - main products: XCO_2 and XCH_4 from SCIAMACHY & GOSAI ("XGHG") additional products: mid tropospheric columns: AIRS & ACE-FTS CO₂, IASI CO₂ & CH₄; stratos. profiles: MIPAS CH₄, SCIAMACHY solar occultation CO₂ and
- Operational ECV production:
- GHG-CCI products now generated operationally via C3S (XGHG & IASI products) -> Data available via Copernicus Climate Data Store (CDS)
- New aspects covered by GHG-CCI+:
- R&D to generate new ECV products; potential for improved future C3S products
 - thereby improving Copernicus services: XCO₂ from OCO-2, TanSat, GOSAT-2
 - XCH₄ from TROPOMI/S5P, GOSAT-2
 - Product generation, validation, user assessments Cooperation with other CCI+ ECV projects and ESA (incl. CSWG, DEWG, ...)



https://climate.copernicus.eu/climate-indicators/greenhouse-gas-concentrations

Overview

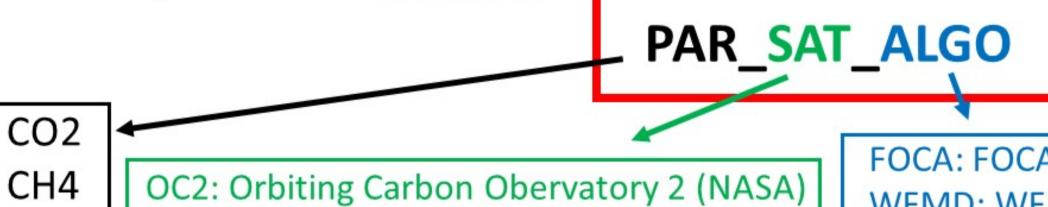
Focus of GHG-CCI+ Phase 1

(March 2019 – February 2022):

R&D to develop and/or improve satellite GHG ECV retrieval algorithms and to generate new ECV data products useful for C3S and other climate and carbon services and applications.

GHG-CCI+ data products:

- Two "types" of satellite-derived data products:
 - XCO₂: Column-averaged dry-air mole fraction of atmospheric carbon dioxide (CO₂)
 - XCH₄: Column-averaged dry-air mole fractions of atmospheric methane (CH₄)
 - Each product has a **Product ID**:

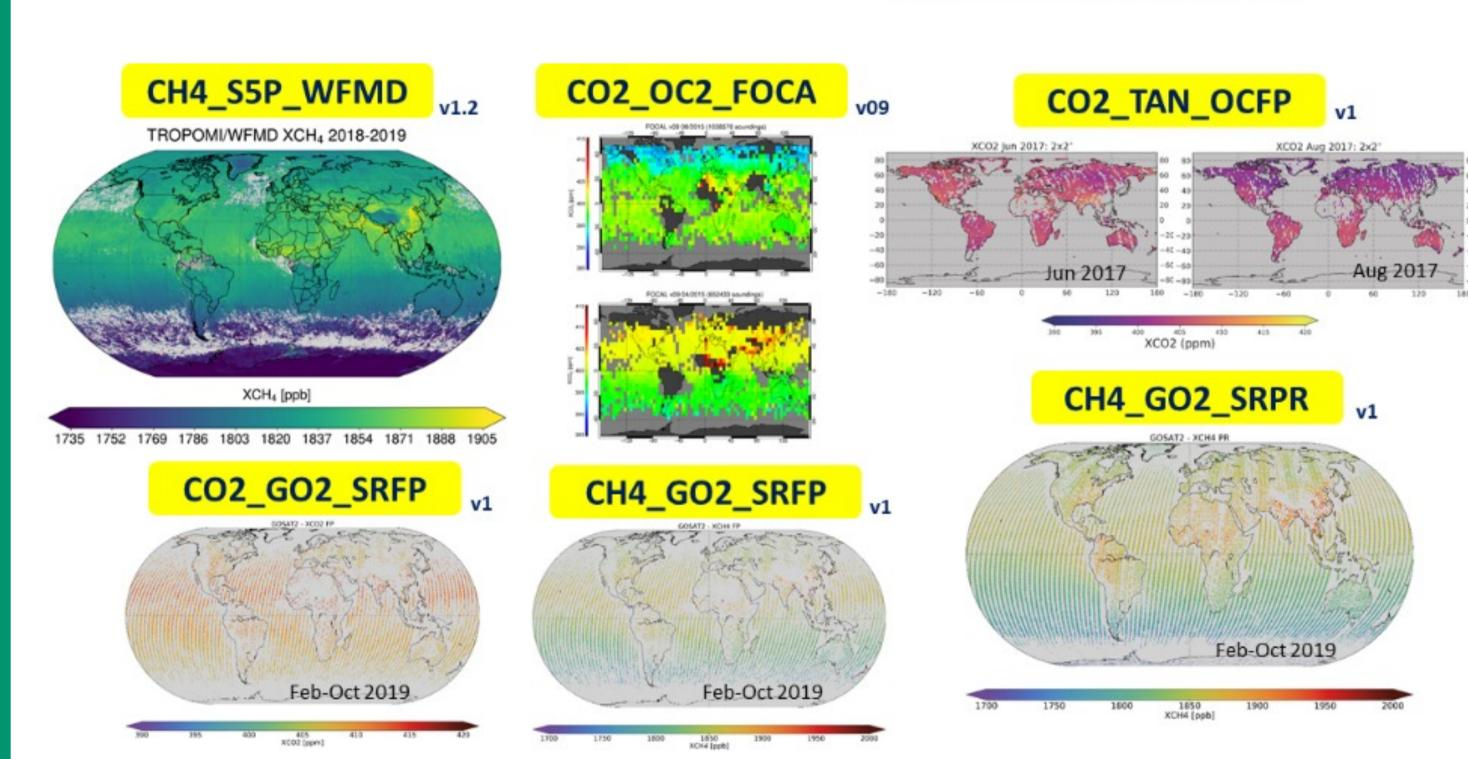


S5P: Sentinel-5-Precursor (ESA) TAN: TanSat (China) GO2: GOSAT-2 (JAXA)

FOCA: FOCAL (IUP-UB) WFMD: WFM-DOAS (IUP-UB) OCFP: Univ.Leicester Full Physics SRFP: SRON Full Physics SRPR: SRON Proxy

CRDP	Date completion (#)	Product ID (version)	Temporal & spatial coverage
CRDP#5	28-Feb-2020 (end of year 1)	CO2_OC2_FOCA (v08) CH4_S5P_WFMD (v1.2) CO2_TAN_OCFP (v1) Available (*)	2015 - 2017, global 11.2017 - 12.2018, global 3.2017 - 5.2018, at 20 TCCON sites
CDRP#6	28-Feb-2021 (end of year 2)	CO2_OC2_FOCA (v09) CH4_S5P_WFMD (v1.2) CO2_TAN_OCFP (v1) CO2_GO2_SRFP, CH4_GO2_SRFP, CH4_GO2_SRPR (v01.0.0)	1.2015 - 5.2020, global 11.2017 - 4.2020, global June & August 2017, global land 2.2019 - 10.2019, global
CRDP#7	28-Feb-2022 (end of year 3)	CO2_OC2_FOCA (v10) CH4_S5P_WFMD (v1.5) CO2_TAN_OCFP (v1) CO2_GO2_SRFP, CH4_GO2_SRFP, CH4_GO2_SRPR (v01.0.0)	2015 - 2020, global 11.2017 - 12.2020, global 3.2017 - 5.2018 (entire period), global land 2.2019 - 10.2020, global

(*) Data available via CEDA archive (https://catalogue.ceda.ac.uk/) thanks to cooperation with CCI Open Data Portal Team (https://climate.esa.int/en/odp/#/project/ghgs); the date given corresponds to the completion of the data products including documentation (availability via CEDA archive typically somewhat later); additional information see also https://climate.esa.int/en/projects/ghgs/Data/



GHG-CCI+ documents:

• URD, ATBDs, PUGs, E3UB, PVIR, CAR: Available from https://climate.esa.int/en/projects/ghgs/key-documents/

Selected publications:

- All publications please see: https://climate.esa.int/en/projects/ghgs/publications/
- Buchwitz et al., Global satellite observations of column-averaged carbon dioxide and methane: The GHG-CCI XCO₂ and XCH₄ CRDP3 data set, RSE, 2017.
- Buchwitz et al., Computation and analysis of atmospheric carbon dioxide annual mean growth rates from satellite observations during 2003-2016, ACP, 2018.
- Parker et al., Evaluating year-to-year anomalies in tropical wetland methane emissions using satellite CH₄ observations, RSE, 2018.
- Reuter et al., A Fast Atmospheric Trace Gas Retrieval for Hyperspectral Instruments Approximating Multiple Scattering Part 2: Application to XCO2 Retrievals from OCO-2, RS, 2017.
- Reuter et al., Towards monitoring localized CO₂ emissions from space: co-located regional CO₂ and NO₂ enhancements observed by the OCO-2 and S5P satellites, ACP, 2019.
- Reuter et al., Ensemble-based satellite-derived carbon dioxide and methane column-averaged dry-air mole fraction data sets (2003-2018) for carbon and climate applications, AMT, 2020.
- Schneising et al., A scientific algorithm to simultaneously retrieve carbon monoxide and methane from TROPOMI onboard Sentinel-5 Precursor, ACP, 2019.
- Schneising et al., Remote sensing of methane leakage from natural gas and petroleum systems revisited, ACP, 2020.
- Yang et al., Toward High Precision XCO₂ Retrievals from TanSat Observations: Retrieval Improvement and Validation against TCCON Measurements, JGR, 2020.

