

## **Climate Modelling User Group**

## Deliverable 6.1 v3

## **Scientific Exploitation Report**

Centres providing input: MOHC

Version	Date	Comment
1.0 Draft	May 2022	Draft submitted to ESA
1.0 Final	June 2022	Final version accepted by ESA





#### Contents

Exec	utive Summary	3
1.	Introduction	4
2.	Engagement and Exploitation	5
2.1	Key engagement and exploitation activities	5
2.2	CMUG website	6
2.3	CMUG Website Case Studies	7
2.4	Meetings	8
2.6	Other reports	13
Anne	х А	14
A1	Meetings and workshops attended by CMUG	15
A2	CMUG Newsletters	16
A3	CMUG peer-reviewed publications June 2021 – May 2022	
A4	All CMUG peer-reviewed publications up to May 2022	19



### **CMUG D6.1 Scientific Exploitation Report**

#### **Executive Summary**

The Climate Modelling User Group (CMUG) project has been running since 2012 across three phases (CCI Phase 1, CCI Phase 2, and CCI+ Phase 1). Phase 1 of CCI+ began in October 2018. The Scientific Exploitation Report (SER) describes the scientific engagement and outreach activities of CMUG. This version (v3) of the SER covers the period June 2021 – May 2022. Highlights from this period for the CMUG project include:

- Continued development of the CMUG website. For example, new sections such as the <u>'Case Study</u>' tab and updates to existing sections such as <u>'Deliverables & Documents</u>' and <u>'Publications & Presentations</u>' tabs. See Section 2.2 for more details.
- Participation in meetings and workshops. Meetings include two CMUG Quarterly Progress Meetings (QPMs) in July 2021 and February 2022, one Climate Science Working Group (CSWG) meeting in April 2022, and several 'Next Phase' planning meetings such as on 18<sup>th</sup> October 2021 and 11<sup>th</sup> January 2022. 'Next Phase' discussions also formed significant parts of the aforementioned CSWG and QPM meetings. CMUG also attended the Living Planet Symposium in May 2022 and presented an overview talk, and also hosted a stall at the Met Office Climate Services Week Event in May 2022 with a poster and leaflets. See Section 2.4, 2.5 and Annex A1 for more details on meetings and workshops.
- There are, as of May 2022, a total of 34 CMUG peer-reviewed publications from all three phases of CMUG. Some publications have an impressive number of citations, with some increasing since the previous version of this report. Many reach over 50 citations. In particular mention, Hollman *et al.* (2013) reached 336 citations as of May 2022, an increase of 33 since June 2021. Another publication of note is Eyring *et al.* (2019) with a total citation number of 244 as of May 2022. See Annex A3 and A4 for further details on publications and citation numbers.



#### 1. Introduction

The Climate Modelling User Group (CMUG) project has been running since 2012, with CCI+ Phase 1 running since October 2018. CMUG includes outreach and engagement activities for an audience including the climate research community (including reanalysis, climate impact studies and climate modelling), international coordinating bodies, scientific press, the general public and others with a general interest in the earth climate system.

This Scientific Exploitation Report (SER) documents the scientific engagement and exploitation activities and their outcomes/successes for CCI+ Phase 1 of the CMUG project for the period since the previous SER, June 2021 – May 2022. The COVID-19 pandemic has had an impact on the timeframe of some CMUG activities during this period.

During June 2021 – May 2022, CMUG has delivered the following engagement and exploitation activities:

- 1. Presentations on experiments involving ESA CCI datasets at forums such as the Climate Science Working Group (CSWG) and CCI CMUG Quarterly Progress Meetings.
- 2. Continued development of the CMUG website to make the community aware of the CCI datasets, content ,quality and availability.
- 3. High level awareness of CMUG activities at CMUG partner institutes.
- 4. Working level interactions with key scientists in climate modelling and reanalysis centres through the scientists in CMUG institutes and CCI/CMUG meetings.
- 5. Work to include selected ECV datasets on the Obs4MIPs database.
- 6. Link with relevant EU projects which require CCI data as input. The CMUG has a wide involvement with such projects (e.g., H2020 projects APPLICATE, INTAROS and CONFESS; see Section 2.1).
- 7. Give inputs to relevant WCRP activities as appropriate.
- 8. Coordinate outreach with CCI projects to ensure consistent messaging is given.
- 9. Advertise early use of CCI datasets in CMUG partner institutes.
- 10. By working with the CCI projects, ensure that the Climate Data Records (and associated observation operators) are easy to access and ingest in commonly used formats.



#### 2. Engagement and Exploitation

#### 2.1 Key engagement and exploitation activities

CMUG has continued its outreach and engagement activities to the climate modelling community (CMC), climate research community (CRC), and others (international bodies, scientific press, and the general public).

Various engagement and outreach activities are being carried out to publicise the CCI datasets to encourage their use and exploitation. Such external data exploitation to date includes the use of CCI data for climate model initialisation, prescribing boundary conditions, assimilation, reanalysis, climate monitoring, and in-situ quality control.

An example of research uptake using CCI data is the H2020 <u>APPLICATE</u> project (Advanced Prediction in Polar regions and beyond: modelling, observing system design and LInkages associated with a Changing Arctic climaTE) which uses the Sea Ice ECV dataset. In this project, BSC (Barcelona Supercomputing Centre, CMUG partner) explored different avenues to improve their earlier seasonal forecast system, from implementing and testing new physical parameterizations, to increase the horizontal resolution or to explore new initialisation approaches. The final delivery was to produce and evaluate an improved seasonal forecast system, including all the new beneficial features. One of them was the sea ice assimilation technique developed in CMUG.

The H2020 INTAROS project (Integrated Arctic Observation System) is another example where data from Sea Ice CCI has been used. For this project, BSC were involved in one task to explore the benefits of Arctic satellite observations, produced in the project, on climate predictions. This task aligned well with a Work Package and Deliverable (D3.8) within CMUG, for which BSC developed a nudging capability to assimilate Sea Ice Concentrations in their model, in order to eventually explore the added value of improved sea ice initialization on the seasonal predictive skill. BSC exploited the synergies between both tasks and performed a joint analysis in which they alternatively assimilated INTAROS and ESA-CCI products to initialize sea ice in their BSC seasonal prediction system, so they could evaluate the sensitivity of the results to the assimilated product. Interestingly, BSC found large added value in the assimilation of sea ice, and robust results independently of the product that is assimilated. These results are presented in a research article recently accepted for publication in Environmental Research Letters. This research article is listed in Appendix A3 (Navarro *et al.*, 2022).

Furthermore, CMUG is involved with the H2020 <u>CONFESS</u> project (CONsistent representation of temporal variations of boundary Forcings in reanalysES and Seasonal forecasts) which aims to improve the reliability and usability of information provided by the <u>Copernicus Climate Change</u> service. CCI data in CONFESS are used in the CMUG work package related to land surface processes.

#### CMUG Deliverable Number: D6.1 Due date: 31 May 2022 Submission date: Version: 1.0



The main means of communication to audiences outside the CCI is the CMUG project website (see Section 2.2 for full details), which provides a wide range of information from News and Case Studies to Deliverables and Publications (climate.esa.int/en/projects/cmug/).

CMUG attendance at national and international climate research events (conferences, unions, symposia, etc.) is another key channel through which information about the CCI reaches the scientific community and a wider set of stakeholders (scientific press, policymakers and 'interested' public). This work is supported by a range of media such as oral presentations, poster sessions, flyers, news bulletins, etc. A summary of meetings for the period covered by this report is given in Annex A1.

CMUG research results are also disseminated via peer-reviewed journals (see Annexes A3 and A4), and articles in programme bulletins. This is a specialist route to the climate science community and the scientific press.

Formal communication on CMUG outreach and engagement activities has been recorded in monthly and quarterly management reports and presented at CMUG management meetings and CMUG quarterly and annual progress meetings with ESA.

#### 2.2 CMUG website

The <u>CMUG website</u>, hosted on <u>ESA's web server</u>, is fully functional and kept up-to-date. The website is managed and updated via a website editor tool, <u>Wagtail</u>. The CMUG website (see Figure 1) consists of the following:

- A Home page with a brief introduction about the project and highlights of recent news and events.
- An 'About' tab with detailed information on the project, its structure, objectives, aims and main activities.
- A 'News' tab with news items relevant to CMUG.
- A 'Case Studies' tab with a showcase of recent CMUG case studies, such as ESMValTool, Obs4MIPs and several CCI ECV projects.
- A 'Deliverables & Documents' tab which lists all CMUG deliverables and documents.
- A 'Team' tab showcasing partner members and individual biographies.
- A 'Publications & Presentations' tab which lists and links to all publications (e.g., newsletters, posters, scientific papers) and presentations (e.g., presentations from each CMUG Integration meeting since March 2011).
- A 'Related Links' tab with links and short descriptions for Obs4MIPs, GCOS, WCRP and C3S webpages.
- A 'Contacts & FAQ' tab with information on how to contact CMUG for further information or with any questions, as well as a comprehensive FAQ section.

# CMUG DeliverableNumber:D6.1Due date:31 May 2022Submission date:Version:1.0



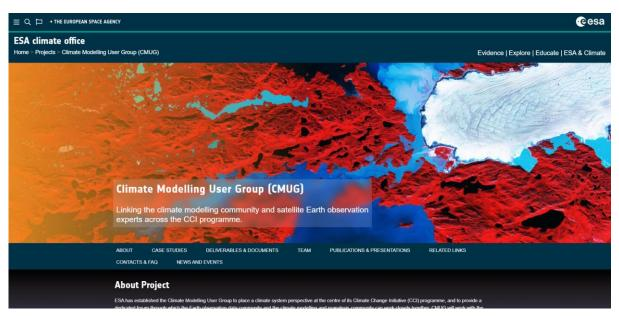


Figure 1: CCI CMUG new website screenshot (May 2022).

#### 2.3 CMUG Website Case Studies

CMUG Deliverable 2.2 was originally the 'CMUG Data Forum' which existed on the old CMUG website. Once the new website had been fully implemented, it was found that the information once showcased on the old CMUG Data Forum was found to be a repeat or obsolete with respect to the new website content. The CMUG Data Forum as a separate webpage was removed and deliverable (D2.2) was redesigned to instead reflect the 'Case Studies' tab on the new website. Figure 2 shows the 'Case Studies' tab on the website.

CMUG Deliverable			
Number: D6.1			
Due date:	31 May 2022		
Submission date:			
Version:	1.0		



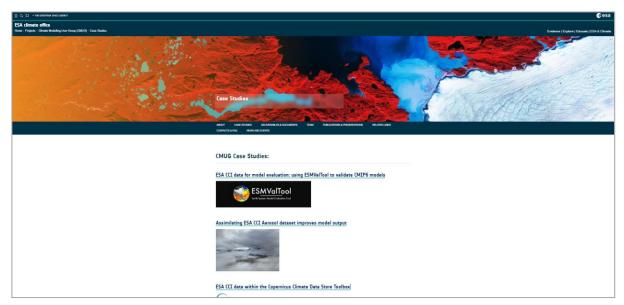


Figure 2: CMUG new website's tab 'Case Studies' screenshot (May 2022).

This page is kept up-to-date when new information is released from the CMUG partner projects. Each case study page also includes an 'About the author' section at the end. Several new case studies have been added in the period of this report June 2021 – May 2022. For example, these include information regarding the following:

- ESMValTool
- Obs4MIPs
- Copernicus Climate Data Store Toolbox
- ESA CCI ECVs such as Aerosol, Snow, Land Surface Temperature, Soil Moisture, Sea Ice, Clouds, Sea Surface Temperatures, Ozone, and other marine ECVs

#### 2.4 Meetings

Between June 2021 and May 2022, CMUG has organised and participated in a number of significant meetings, which are also listed in chronological order in Annex A1.

#### **CMUG Integration Meeting October 2021**

There has been one CMUG Integration meeting between June 2021 – May 2022, held alongside the CCI Colocation meeting. The Integration meeting took place virtually 4-5<sup>th</sup> October 2021, with the Colocation meeting following afterwards 6-8<sup>th</sup> October 2021. This Integration meeting was the tenth Integration meeting since the start of the project in 2012.

#### CMUG Deliverable Number: D6.1 Due date: 31 May 2022 Submission date: Version: 1.0



Further information on the Colocation meeting can be found on the ESA website <u>here</u>. The Integration and Colocation meetings was originally planned for March 2021, but due to the COVID-19 pandemic it was postponed for October 2021 and planned to be fully virtual.

The aims of the Integration meeting were to 1) discuss achievements, including science highlights from Work Package leads; 2) gather feedback from CCI projects on CMUG outputs; and 3) plan for the next phase of CMUG, including discussions on improvements to deliverables and discussions of early ideas for experiments. A prominent meeting aim was to kick off an ongoing conversation with the ECV projects who will be invested in the CMUG outputs for the next phase of the project. The meeting was successful, with a wide range of feedback gathered on the discussion points. Breakout sessions germinated thoughts and ideas on CMUG documents and future experiments which will feed into the next phase planning for CMUG for CCI+ Phase 2. The meeting had a wide range of attendance, including CMUG, CCI Science Leads, Climate Research Group (CRG) members, CSWG members, ESA Technical Officers and other wider CCI members. The attendee numbers reached 60+ at times during the two-day meeting with at least 50 at any one time.

The meeting webpage is accessible on the CMUG website <u>here</u>, and includes the meeting agenda, presentation links, and posters.

#### CMUG Quarterly Progress Meetings July 2021 and February 2022

There have been two CMUG Quarterly Progress Meetings (QPMs) in this period; 5 July 2021 and 10 February 2022. These meetings include CMUG members with project partners, ESA, and ESA Technical Officers. Each Work Package lead provides an update via a presentation with time for questions and a short discussion afterwards. The discussions provide a valuable space for cross-partner and cross-ECV collaboration and allows the identification of needs where partner experts can contribute. The QPM in February 2022 also included a segment to discuss proposals for next phase experiments. Here, for example, cross-institute collaborations were discussed and potential new ECVs outlined.

#### CSWG Meeting April 2022

There has been one CSWG meeting in this period. The CSWG was held virtually on 4<sup>th</sup> April 2022.

The CSWG mainly works to examine the climate quality and consistency of CCI ECV CDRs, redefining scientific requirements of climate data users, provide feedback between ECV projects on common issues, and coordinate outreach plans to the climate research community. Each CSWG meeting focuses on a subset of ECVs.

CSWG meetings usually focus on a subset of ECVs, to discuss and facilitate cross-ECV discussion and collaboration. This CSWG, however, had a focus on 'progress updates since the last Integration Meeting (Oct 2021) and next phase experiments'. This was due to the upcoming next phase of the project and the CSWG meeting provided a good opportunity to

CMUG Deliverable		
Number: D6.1		
Due date:	31 May 2022	
Submission date:		
Version:	1.0	



get partners together to discuss further details relating to next phase plans and experiments. A newsletter was produced and circulated ahead of the meeting, to highlight the CSWG as well as outline recent CMUG news. See Annex A2 for further details on CMUG newsletters.

#### **DEWG Meetings**

The Data Engineering Working Group (DEWG) comprises one representative from each CCI project, a representative from ESA who is Chair of the working group, plus two members from ESA involved in ESA Climate Office Knowledge Exchange activities. Additional people are invited to attend meetings at the Chair's request. The objective of the DEWG is to ensure maximum usability of the datasets produced within CCI, and cultivate tools for their access, discovery and manipulation, through common CCI data standards. There have not been any DEWG meetings during this period, but discussions have taken place with the DEWG Lead and it is hoped CMUG will be more involved soon.

#### Living Planet Symposium May 2022

CMUG participated in ESA's <u>2022 Living Planet Symposium</u> (LPS) held on 23-27 May 2022 at the World Conference Centre Bonn, Germany. The event is held every three years and was organised with the support of the German Aerospace Centre (DLR). This symposium focused on "how Earth observation contributes to science and society, and how disruptive technologies and actors are changing the traditional Earth observation landscape, which is also creating new opportunities for public and private sector interactions." (quote taken from the LPS website here). At the LPS in May 2022, the CMUG project manager presented an overview talk in the session on "Exploring the interface of observations and modelling" which generated useful discussions and feedback. This was followed up by a meeting with the heads of the CMIP and CORDEX project offices about collaboration in the next phase of CMUG. The CMUG science lead also gave a presentation in the plenary session on "The global climate: a status update" entitled "Earth Observation contributions to the IPCC AR6 WGI".

#### Met Office Street Event May 2022

CMUG participated in a Met Office Street Event between 9-13<sup>th</sup> May 2022. This event took place at the Met Office headquarters in Exeter, UK, and was an opportunity to advertise the project to internal members of the Met Office. A poster was produced to highlight the project and its main outputs, as well as leaflets with the same purpose, for people to take away.

Figure 3 shows the poster, and Figure 4 shows the leaflet.

#### **CMUG Deliverable**






Figure 3: CMUG poster for the Met Office Street Event, May 2022

CMUG Deliverab	le	•
Number:	D6.1	•
Due date:	31 May 2022	
Submission date:		
Version:	1.0	



Figure 4: CMUG leaflet for the Met Office Street Event, May 2022

#### **Other CMUG Meetings**

CMUG has continued monthly internal management meetings as well as monthly meetings between CMUG and ESA. These meetings discuss any outstanding points, such as due deliverables or upcoming events, as well as keep a record of ongoing actions to complete by designated deadlines. Alongside these, CMUG members organise ad-hoc meetings where needed, such as to discuss an ongoing deliverable or upcoming event (e.g., ahead of the Integration Meeting, October 2021).

#### 2.5 Workshops

Between June 2021 and May 2022, CMUG has participated in one workshop of note, which is also listed in chronological order with CMUG meetings in Annex A1.

This workshop was the '2<sup>nd</sup> Technical ESMValTool Workshop 2021' which took place virtually 23-25 November 2021 with 34 participants from BSC, DLR, Met Office, NLeSC, PML, SMHI, U Bremen and U Reading. The main goal of the workshop was to bring together the development community, discuss future strategies and provide updates on progress since the previous workshop in May 2021. The workshop included topics and side meetings on the following:

- Latest developments (e.g., mamba installation, highlights from v2.4 etc.)
- Native model grids and diagnostics for monitoring model runs
- Support for regional models

CMUG Deliverable		
Number: D6.1		
Due date:	31 May 2022	
Submission date:		
Version:	1.0	



- Testing recipes
- Non-backward compatible changes
- General discussions
- Side meetings on user engagement, cross-team meeting, and pinning dependencies

A workshop summary report for this workshop, as well as previous workshops, is available on the ESMValTool website <u>here</u>.

#### 2.6 Other reports

CMUG has continued to produce monthly and quarterly reports to ESA. These reports summarise the previous month or quarter's progress within CMUG, including management, Work Package progress, contract / finances, deliverables status, meetings, ongoing actions, and an up-to-date journal paper publications list. The monthly reports are more in-depth summaries whereas the quarterly reports are more concise and condensed versions of the previous few months' worth of reports.

Each CSWG meeting has been accompanied by a newsletter, produced and circulated to the CSWG a couple of weeks ahead of each meeting. The purpose of the newsletter is to advertise the upcoming CSWG meeting, with details and agenda outlined, as well as to highlight any relevant CMUG news, scientific or otherwise. Between June 2021 and May 2022 there have been two newsletters produced and circulated – one for the Integration Meeting in Oct 2021, and a second for the CSWG meeting in April 2022. These two newsletters can be found in Annex A2 (and all newsletters can be found on the associated webpage here).

The three new CMUG journal papers June 2021 – May 2022 are listed in Annex A3 and all 34 CMUG journal papers up until May 2022 in Annex A4. Furthermore, both lists include the number of citations each paper has had. Some publications in Annex A4, which were included in the previous SER, show a comparison of the number of citations between now and then.



### Annex A

#### Contents

- A1 Meetings and workshops attended by CMUG
- A2 CMUG Newsletters
- A3 CMUG peer-reviewed publications June 2021 May 2022
- A4 All CMUG peer-reviewed publications up to May 2022

CMUG Deliverable			
Number:	D6.1		
Due date:	31 May 2022		
Submission date:			
Version:	1.0		



#### A1 Meetings and workshops attended by CMUG

Annex A1 table below describes the CCI programme and external science meetings between June 2021 and May 2022 to which there was a contribution by the CMUG team. Workshops with CMUG attendance or participation are also included. It excludes CCI ECV project meetings which are part of the CCI and are also attended by CMUG team members as they are concerned more with science research than outreach.

Date	Meeting/workshop	Location	CMUG role		
	2021				
5 Jul	CMUG Quarterly Progress Meeting	Online	Progress update meeting		
4-5 Oct	CMUG Integration Meeting	Online	Discuss science highlights and plan for next phase		
6-8 Oct	CCI Colocation	Online	Attend		
23-25 Nov	2 <sup>nd</sup> Technical ESMValTool Workshop		Bring together the development community, discuss future strategies and provide progress updates		
29 Nov	CMUG Next Phase Meeting	Online	Discussions with ESA and partners on next phase planning		
		2022			
23 Jan	Next Phase Experiments Discussion	Online	Discussions with ESA and partners on next phase experiment ideas and potential proposals		
10 Feb	CMUG Quarterly Progress Meeting	Online	Progress update meeting		
4 Apr	CMUG CSWG Meeting	Online	Focus on Progress Updates since the last Integration Meeting (Oct 2021) and Next Phase Discussions		
9-13 May	Met Office Street Event	Met Office, UK	Host a stall with poster and leaflets to advertise CMUG and outputs		
23-27 May	2022 Living Planet Symposium	Bonn, Germany	Attendance and presented overview talk		


CMUG Deliverable			
Number: D6.1			
Due date:	31 May 2022		
Submission date:			
Version:	1.0		



#### A2 CMUG Newsletters

Annex A2 showcases the CMUG newsletters, in order, for October 2021, and April 2022. All newsletters can also be found on CMUG's website page <u>here</u>.

Newsletter for Integration October 2021



# CMUG DeliverableNumber:D6.1Due date:31 May 2022Submission date:Version:1.0



#### Newsletter for CSWG April 2022

CMUG cci	esa	CLIMATE CHANGE INITIATIVE	CMUC Newsletter   April 2022
climate change initiative → CMUG NEWSLETTER		CSWG April 2022, Focus on Progress Updates & Neu Monday 4ª April 1300-16:00 UK Time / 14:00:17:00 Cf Agenda (time below growth in UK time): 1. Update on CMUC Progress since previous Inergy a. Introduction – Amy Dohrey 7 sinits b. WP1: Quality Assessment of CCI Datas c. WP1: Model Intercomparison Carbon d. WP1: Model Intercomparison Carbon d. UP1: Model and Carbon d. UP1: Model and Carbon d. Discussion – 10 mins	ntral European Time grafion Meeting (Oct 2021) – 45 mins (13:00-13:45) ats – Jean - Christophe Calvel 10 mins Its – Andrews Weinnicka I0 mins Bock for Axel Lawar 10 mins
CMUG Recent News & Science Highlights                • The CMUG integration Meeting was held on 4-5 <sup>th</sup> Oct 2021, this facilitated numerous useful discussions and renewed contacts between CMUG and CCI ECV projects. It also generated dislagua around plans to CCI - Phase 2 and Nov CMUG contegration of the CCI ECV so and associated diagnesizes implemented by CMUG (WP, SS, OC, CHCS (XCI4), and LST).                A Initemal Met Office seminar was held in 10 <sup>th</sup> Feb 2022.                Marking Control (CC) (CC) (CC) (CC) (CC) (CC) (CC) (CC	In this issue: Upcoming CSWG Meeting 4th April 2022 C MUG Recent News C SWG 4 <sup>th</sup> April 2022 Agenda C MUG EVD that Use C MUG EVD that Use C MUG EVD Contacts New CMUG Publications C MUG Partner Contacts per ECV	2. Coffee Break: Join worder, me discussion room     3. Breakout Rooms Session – 40 mins (r.4.68.144     1. Ocean assimilation, field by David Pable     2. Pater sea conling attuick, leid by United     4. Phonology, leid by Debbiel Jean-Christi     5. Casual connections between ECVs, leid     6. High resolution modelling, leid by Dirk/P     7. Variability, leid by Dirk/Unitka     4. Coffee Break-Join worder, me discussion room     5. Breakout Rooms Session: Continued, same as i     6. Wrap up – 15 mins (15:45-16:00)     CMUG ECV Data Use     Follow this ling to a document which shows which ECVs     CMUG Key Contacts per CMUG Partner	15) Andrews Jann Christophe Jung Christophe Million Christophe Million Christophe Ablo an Firelox browser – 20 mins (14.45-15.05) above – 40 mins (15.05-15.45)
Upcoming: CSWG April 2022 CMLG is organized in sext climas Science Working croup (CSWG) meeting on 4 <sup>th</sup> April 1100– (Central European Time). This CSWC meeting will focus on progress updates since the integrated as on proposite for next phase (C)C. Phase 2) appendiemts. The invitation is extended to all CC patters: The agenda is presented on the following page and can also be accessed directly <u>harp</u> . The is on the agenda data current and a side bill liked <u>harp</u> . <b>Previous: CSWG May 2021</b> CMUG's previous CSWG weeklefer for May 2021 can be found <u>harp</u> and the minutes from this CSWC meet <b>Previous: CSWG May 2021</b> CMUG's previous CSWG weeklefer for May 2021 can be found <u>harp</u> and the minutes from this CSWC meet <b>Previous: CMUG Integration Meeting October 2021</b> . The meeting included a session for the harp and the hering harbor tank (hove 201) and also included we sessions with further climate the hering harbor tank (hove 201) and also included we sessions with further deals and planse. 2. The revealed in the first meeting can be found <u>harp</u> and first webging with further deals and planse. 2. The newsleting for the meeting can be found <u>harp</u> and first webging with further deals and planse. 2. The newsleting for the meeting can be found <u>harp</u> and first webging with further deals and the meeting included as associated as a session from the insert section.	n Meeting in Oct 2021, as well I project members and CMUG link to join the Teams meeting s, Snow, and Permafrost. The ting can be lound <u>here</u> . showcasing science highlights d on discussing lideas for CCI+	And Collica     Collica	BSC Portaniimescus Portanii Portaniimescus
CHIMATE CHANGE INITIATIVE CMUIC Ne Publications The below publications have been added to CMUG's list of publications since the integration Me I. Acota Navarro, J.C., J. Carcla-Serman, V. Lapin, P. Ortega (Submitted) Added value of ass concentration is summer-fail climate predictions, Environmental Research Letters. 2. Kiese M. Joha O., Concellers Agelois M., Escheno, J., Deavesn, M. L., Obiou, V., Di Tom G., Macchia, F., Ginouz, P., Carcla-Serman, N. Lapin, C., Macchia, M., J. F., Miller, A., Marchan, J., Brans, T. M., J. Chine, Y., Di Tom G., Macchia, F., Ginouz, P., Carcioshers Agelois M., Escheno, J., Deavesn, M. L., Obiou, V., Di Tom G., Macchia, H., 4003-444, Hinghiolicary(10:3794/min-14-6403.2011, 2021.	similating springtime Arctic sea ice aso, E., Basart, S., Montané Pinto,		
CMUS Partner Contact per ECV Below is a table that shows the corresponding OUUC Partner Contact Information for each ECV project, in the shows the corresponding OUUC Partner Contact Information for each ECV project, in the shows the corresponding OUUC Partner Contact Information for each ECV project, in the shows the shows the corresponding OUUC Partner Contact Information for each ECV project, in the shows the shows the corresponding OUUC Partner Contact Information for each ECV project, in the shows the show the show the shows the shows the show the shows the shows the shows the shows the show the show the shows the show the show the shows the show the shows the show the shows the show the shows the shows the show th	Luding listed institutions and emails.		
Kati Law Kat	Ser all	i	

CMUG Deliverable			
Number: D6.1			
Due date:	31 May 2022		
Submission date:			
Version:	1.0		



#### A3 CMUG peer-reviewed publications June 2021 – May 2022

Annex A3 table lists CMUG peer-reviewed publications for the period June 2021 – May 2022. References are given as well as the number of citations, as sourced from Google Scholar (as of May 2022).

Paper		
Acosta Navarro, J.C., J. García-Serrano, V. Lapin, P. Ortega, Added value of assimilating springtime Arctic sea ice concentration in summer-fall	-	
climate predictions, Environmental Research Letters, Accepted, 2022. Authors "Evaluating clouds using ESA CCI data" J. Clim. Submitted, 2022	-	
<ul> <li>Klose, M., Jorba, O., Gonçalves Ageitos, M., Escribano, J., Dawson, M. L., Obiso, V., Di Tomaso, E., Basart, S., Montané Pinto, G., Macchia, F., Ginoux, P., Guerschman, J., Prigent, C., Huang, Y., Kok, J. F., Miller, R. L., and Pérez García-Pando, C.: Mineral dust cycle in the Multiscale Online Nonhydrostatic AtmospheRe CHemistry model (MONARCH) Version 2.0, Geosci. Model Dev., 14, 6403–6444, https://doi.org/10.5194/gmd-14-6403-2021, 2021.</li> </ul>	4	

е
D6.1
31 May 2022
1.0



#### A4 All CMUG peer-reviewed publications up to May 2022

Annex A4 table lists all CMUG peer-reviewed publications up until May 2022. References are given as well as the number of citations, as sourced from Google Scholar (as of May 2022). Some publications include citation numbers from the previous SER (June 2021) in brackets, with the updated citation number as of May 2022 to the right of the bracket.

Paper	Citations
Acosta Navarro, J.C., J. García-Serrano, V. Lapin, P. Ortega, Added value of assimilating springtime Arctic sea ice concentration in summer-fall climate predictions, Environmental Research Letters, Accepted, 2022.	-
Adloff F., G. Jordà, S. Somot, F. Sevault, T. Arsouze, B. Meyssignac, L. Li, S. Planton (2017), Improving sea level simulation in Mediterranean regional climate models, Climate Dynamics, doi:10.1007/s00382-017- 3842-3 <u>https://link.springer.com/article/10.1007/s00382-017-3842-3</u>	(24) <b>32</b>
Albergel, C., Zheng, Y., Bonan, B., Dutra, E., Rodríguez-Fernández, N., Munier, S., Draper, C., de Rosnay, P., Muñoz-Sabater, J., Balsamo, G., Fairbairn, D., Meurey, C., and Calvet, JC.: Data assimilation for continuous global assessment of severe conditions over terrestrial surfaces, Hydrol. Earth Syst. Sci., 24, 4291– 4316, <u>https://hess.copernicus.org/articles/24/4291/2020/</u> , 2020.	(4) <b>13</b>
Authors "Evaluating clouds using ESA CCI data" J. Clim. Submitted, 2022	-
Bellprat, O., F. Massonnet, S. Siegert, C. Prodhomme, D. Macias- Gómez, V. Guemas, F. Doblas-Reyes (2017) Uncertainty propagation in observational references to climate model scales. Remote Sensing of Environment. Volume 203, 15 December 2017, Pages 101- 108. https://doi.org/10.1016/j.rse.2017.06.034	(12) <b>14</b>
<ul> <li>Bilbao, R., Wild, S., Otega, B., Acosta-Navarro, J., Arsouze, T., Bretonniere, P-A., Caron, L-P., Castrillo, M., Cruz-Gracia, R., Cvijanovic, I., Doblas- Reyes, F.J., Donat, M., Dura, E., Echevarría, P., Ho, A-C., Loosveldt- Tomas, S., Moreno-Chamarro, E., Pérez-Zanon, N., Ramos, A., Ruprich-Robert, Y., Sicardi, V., Tourigny, E., Vegas-Regidor, J.: Assessment of a full-Field initialised decadal climate prediction system with the CMIP6 version of EC- Earth, https://esd.copernicus.org/preprints/esd-2020-66/ 2020</li> </ul>	(2) <b>13</b>
<ul> <li>Bock, L., A. Lauer, M. Schlund, M. Barreiro, N. Bellouin, C. Jones, G. A. Meehl, V. Predoi, M. J. Roberts, V. Eyring: Quantifying Progress Across Different CMIP Phases With the ESMValTool, J. Geophys. Res., 125, e2019JD032321, doi: 10.1029/2019JD032321, 2020.</li> </ul>	(3) <b>21</b>
Cheruy, F., Ducharne, A., Hourdin, F., Musat, I., Vignon, E., et al.: Improved near surface continental climate in IPSL-CM6A-LR by combined evolutions of atmospheric and land surface physics, Journal of Advances in Modeling Earth Systems, <u>https://agupubs.onlinelibrary.wiley.com/doi/abs/10.1029/201</u> <u>9MS002005</u> , 2020.	(15) <b>22</b>



#### **CMUG Deliverable**

<b>Dragani, R</b> .: (2016) A comparative analysis of UV nadir-backscatter and infrared limb-emission ozone data assimilation, Atmos. Chem. Phys. Discuss., doi:10.5194/acp-2016-96.	(5) <b>6</b>
<ul> <li>Eyring, V., Bock, L., Lauer, A., Righi, M., Schlund, M., Andela, B., Arnone, E., Bellprat, O., Brötz, B., Caron, LP., Carvalhais, N., Cionni, I., Cortesi, N., Crezee, B., Davin, E., Davini, P., Debeire, K., de Mora, L., Deser, C., Docquier, D., Earnshaw, P., Ehbrecht, C., Gier, B. K., Gonzalez-Reviriego, N., Goodman, P., Hagemann, S., Hardiman, S., Hassler, B., Hunter, A., Kadow, C., Kindermann, S., Koirala, S., Koldunov, N., Lejeune, Q., Lembo, V., Lovato, T., Lucarini, V., Massonnet, F., Müller, B., Pandde, A., Pérez-Zanón, N., Phillips, A., Predoi, V., Russell, J., Sellar, A., Serva, F., Stacke, T., Swaminathan, R., Torralba, V., Vegas-Regidor, J., von Hardenberg, J., Weigel, K., and Zimmermann, K.: Earth System Model Evaluation Tool (ESMValTool) v2.0 - an extended set of large-scale diagnostics for quasi-operational and comprehensive evaluation of Earth system models in CMIP, Geosci. Model Dev., 13, 3383-3438, doi: 10.5194/gmd-13-3383-2020, 2020.</li> </ul>	(9) <b>16</b>
<ul> <li>Eyring, V., Righi, M., Evaldsson, M., Lauer, A., Wenzel, S., Jones, C., Anav, A., Andrews, O., Cionni, I., Davin, E. L., Deser, C., Ehbrecht, C., Friedlingstein, P., Gleckler, P., Gottschaldt, KD., Hagemann, S., Juckes, M., Kindermann, S., Krasting, J., Kunert, D., Levine, R., Loew, A., Mäkelä, J., Martin, G., Mason, E., Phillips, A., Read, S., Rio, C., Roehrig, R., Senftleben, D., Sterl, A., van Ulft, L. H., Walton, J., Wang, S., and Williams, K. D. 2015: ESMValTool (v1.0) - a community diagnostic and performance metrics tool for routine evaluation of Earth System Models in CMIP, <i>Geosci. Model Dev.</i>, 9, 1747-1802, doi:10.5194/gmd-9-1747-2016, 2016.</li> </ul>	(54) <b>86</b>
<ul> <li>Eyring, V., Cox, P. M., Flato, G. M., Gleckler, P. J., Abramowitz, G., Caldwell, P., Collins, W. D., Gier, B. K., Hall, A. D., Hoffman, F. M., Hurtt, G. C., Jahn, A., Jones, C. D., Klein, S. A., Krasting, J. P., Kwiatkowski, L., Lorenz, R., Maloney, E., Meehl, G. A., Pendergrass, A. G., Pincus, R., Ruane, A. C., Russell, J. L., Sanderson, B. M., Santer, B. D., Sherwood, S. C., Simpson, I. R., Stouffer, R. J. &amp; Williamson, M. S. (2019) Taking climate model evaluation to the next level. <i>Nature Climate Change</i>. doi:10.1038/s41558-018-0355-y. <a href="https://www.nature.com/articles/s41558-018-0355-y">https://www.nature.com/articles/s41558-018-0355-y</a></li> </ul>	244
Ford, D. A. (2020), Assessing the role and consistency of satellite observation products in global physical-biogeochemical ocean reanalysis. <u>https://os.copernicus.org/articles/16/875/2020/</u>	(2) 3
Ford, D. A. and R. M. Barciela, (2017): Global marine biogeochemical reanalyses assimilating two different sets of merged ocean colour products. Remote Sensing of Environment 203. DOI: 10.1016/j.rse.2017.03.040.	(39) <b>43</b>
Ford, D. A., K. P. Edwards, D. Lea, R. M. Barciela, M. J. Martin, and J. Demaria (2012): Assimilating GlobColour ocean colour data into a pre-operational physical-biogeochemical model Ocean Sci. Discuss., 9, 687-744, 2012. doi:10.5194/os-8-751/2012/	(58) <b>59</b>



#### **CMUG** Deliverable

<ul> <li>Gier, B. K., Buchwitz, M., Reuter, M., Cox, P. M., Friedlingstein, P., and Eyring,</li> <li>V. (2020): Spatially resolved evaluation of Earth system models with satellite column-averaged CO2, Biogeosciences, 17, 6115–6144, https://doi.org/10.5194/bg-17-6115-2020</li> </ul>	8
Guemas, V., M. Chevallier, M. Déqué, O. Bellprat and F.J. Doblas- Reyes (2016). Impact of sea ice initialization on sea ice and atmosphere prediction skill on seasonal timescales. Geophysical Research Letters, 43, 3889-3896, doi:10.1002/2015GL066626.	(31) <b>41</b>
Hollmann, R., Merchant, C. J., Saunders, R., Downy, C., Buchwitz, M., Cazenave, A., Wagner, W. (2013). The ESA Climate Change Initiative: satellite data records for essential climate variables. <i>Bulletin</i> of the American Meteorological Society, 130313072241002. doi:10.1175/BAMS-D-11-00254.1	(303) <b>336</b>
<ul> <li>Klose, M., Jorba, O., Gonçalves Ageitos, M., Escribano, J., Dawson, M. L., Obiso, V., Di Tomaso, E., Basart, S., Montané Pinto, G., Macchia, F., Ginoux, P., Guerschman, J., Prigent, C., Huang, Y., Kok, J. F., Miller, R. L., and Pérez García-Pando, C.: Mineral dust cycle in the Multiscale Online Nonhydrostatic AtmospheRe CHemistry model (MONARCH) Version 2.0, Geosci. Model Dev., 14, 6403–6444, https://doi.org/10.5194/gmd-14-6403-2021, 2021.</li> </ul>	4 (4)
Lauer, A., Eyring, V., Bellprat, O., Bock, L., Gier, B. K., Hunter, A., Lorenz, R., Pérez-Zanón, N., Righi, M., Schlund, M., Senftleben, D., Weigel, K., and Zechlau, S.: Earth System Model Evaluation Tool (ESMValTool) v2.0 - diagnostics for emergent constraints and future projections from Earth system models in CMIP, Geosci. Model. Dev., 13, 4205- 4228, https://gmd.copernicus.org/articles/13/4205/2020/, 2020.	(12) <b>14</b>
Lauer, A., V. Eyring, M. Righi, M. Buchwitz, P. Defourny, M. Evaldsson, P. Friedlingstein, R. de Jeu, G. Leeuw, <b>A. Loew</b> , C.J. Merchant, <b>B.</b> <b>Müller</b> , T.Popp, M. Reuter, S. Sandven, <b>U. Willén</b> . 2017: Benchmarking CMIP5 models with a subset of ESA CCI Phase 2 data using the ESMValTool. Remote Sensing of Environment. Volume 203, 15 December 2017, Pages 9- 39. https://doi.org/10.1016/j.rse.2017.01.007	(32) <b>32</b>
Lean, K. and <b>R. Saunders,</b> (2013): Validation of the ATSR Re-processing for Climate (ARC) dataset using data from drifting buoys and a three-way error analysis. <i>Journal of Climate</i> . 0880-6. <u>http://www.hydrol-earth- syst-sci.net/17/3523/2013/hess-17-3523-2013.html</u>	(21) <b>23</b>
Loew, A. (2013). Terrestrial satellite records for climate studies: how long is long enough? A test case for the Sahel. <i>Theoretical and Applied Climatology</i> , 1–14. doi:10.1007/s00704-013	(20) <b>24</b>
Loew, A., J. Trentmann and M. Schröder. (2016): Assessing surface solar radiation fluxes in the CMIP ensembles. <i>Journal of Climate</i> , <u>https://doi.org/10.1175/JCLI-D-14-00503.1</u>	(8) <b>9</b>
Loew, A., Stacke, T., Dorigo, W., de Jeu, R., & Hagemann, S. (2013). Potential and limitations of multi-decadal satellite soil moisture observations for selected climate model evaluation studies. <i>Hydrology and Earth</i> <i>System Sciences 17</i> (9), 3523–3542. doi:10.5194/hess-17-3523- 20130	(106) <b>114</b>

#### **CMUG Deliverable**

Massonnet, F., O. Bellprat, V. Guemas and F. J. Doblas-Reyes (2016). Using climate models to estimate the quality of global observational data sets. Science, 6311, 452-455, doi:10.1126/science.aaf6369.	(39) <b>42</b>
Merchant, C. J., Embury, O., Rayner, N. A., Berry, D. I., Corlett, G. K., Lean, K., Saunders, R. (2012). A 20 year independent record of sea surface temperature for climate from Along-Track Scanning Radiometers. <i>Journal of Geophysical Research</i> , <i>117</i> (C12), C12013. doi:10.1029/2012JC008400	(93) <b>98</b>
<ul> <li>Peano, D., Hemming, D., Materia, S., Delire, C., Fan, Y., Joetzjer, E., Lee, H., Nabel, J.E.M.S., Park, T., Peylin, P., Warland, D., Wiltshire, A., Zaehle, S. (accepted 2021 preprint) Plant phenology evaluation of CRESCENDO land surface models – Part 1: start and end of growing season. Biogeosciences Discuss. Preprint available at https://bg.copernicus.org/preprints/bg-2020-319/</li> </ul>	4
<ul> <li>Popp, T, M I Hegglin, R Hollmann, F Ardhuin, A Bartsch, A Bastos, V Bennett7, J Boutin, C Brockmann, M Buchwitz, E Chuvieco, P Ciais, W Dorigo, D Ghent, R Jones, T Lavergne, C J Merchant, B Meyssignac, F Paul, S Quegan, S Sathyendranath, T Scanlon, M Schröder, S G H Simis, U Willén. (2020) Consistency of satellite climate data records for Earth system monitoring. <i>Bull. Amer. Meteor. Soc.</i>, doi: <u>https://doi.org/10.1175/BAMS-D-19-0127.1</u></li> </ul>	(3) 10
Sevault, F., Somot, S., Alias A, Dubois, C., Lebeauoin-Brossier, C., Nabat, P., Adloff, F., Déqué, M., & Decharme, B. (2014): A fully coupled Mediterranean regional climate system model: design and evaluation of the ocean component for the 1980-2012 period. <b>Tellus A</b> , [S.I.], Nov. 2014. ISSN 1600-0870. doi:10.3402/tellusa.v66.23967.	(75) <b>84</b>
<ul> <li>Waliser, D., Gleckler, P. J., Ferraro, R., Taylor, K. E., Ames, S., Biard, J., Bosilovich, M. G., Brown, O., Chepfer, H., Cinquini, L., Durack, P. J., Eyring, V., Bathieu, PP., Lee, T., Pinnock, S., Potter, G. L., Rixen, M., Saunders., R., Schulz, J., Thépaut, JN., Tuma, M. (2020) Observations for Model Intercomparison Project (Obs4MIPs): status for CMIP6. <i>Geosci. Model Dev.</i>, <b>13</b>, 2945-2958.</li> </ul>	6
Yue C., P. Ciais, <b>P. Cadule, S. Kloster</b> , et al., 2014, Modelling fires in the terrestrial carbon balance by incorporating SPITFIRE into the global vegetation model ORCHIDEE - Part 1: Simulating historical global burned area and fire regime. Geoscientific Model Development Discussions 7(2) DOI: 10.5194/gmdd-7-2377-2014.	2
Yue, C., Ciais, P., Cadule, P., Thonicke, K., & van Leeuwen, T. T. (2015). Modelling the role of fires in the terrestrial carbon balance by incorporating SPITFIRE into the global vegetation model ORCHIDEE – Part 2: Carbon emissions and the role of fires in the global carbon balance. Geoscientific Model Development, 8(5), 1321– 1338. <u>http://doi.org/10.5194/gmd-8-1321-2015</u>	(43) 71
Zheng, Y., Albergel, C., Munier, S., Bonan, B., and Calvet, JC.: An offline framework for high-dimensional ensemble Kalman filters to reduce the time to solution, Geosci. Model Dev., 13, 3607–3625, <u>https://gmd.copernicus.org/articles/13/3607/2020/</u> , 2020.	-